HDC-RH101 / 201 / 401

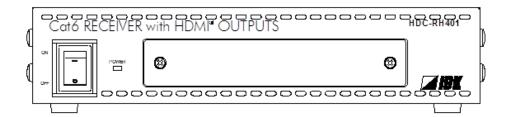


HDBaseT Daisy Chain Receiver and HDMI Splitter

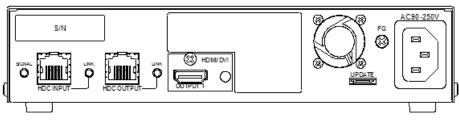
The IDK HDC-RH101, 201, and 401 are receivers for HDBaseT signal. HDC-RH101, 201, and 401 have HDBaseT daisy chain and HDMI signal splitter functions. By using with the IDK HDC series transmitters, video and audio signals can be extended and distributed to up to four HDMI devices at receiver side.

FRONT & REAR PANEL

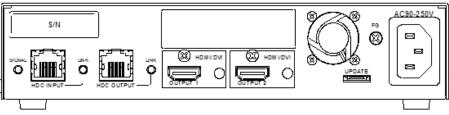
Front panel:



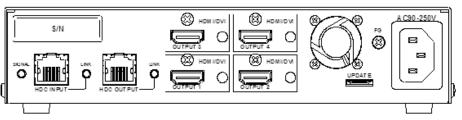
Rear panel: HDC-RH101



HDC-RH201



HDC-RH401



FEATURES

Video:

- Up to QWXGA (Reduced Blanking) or 1080p
- HDCP supported
- Up to 197 ft. approx. / 60 m signal extension over a Cat6 cable
- Daisy chain connection
- Anti-snow

Others:

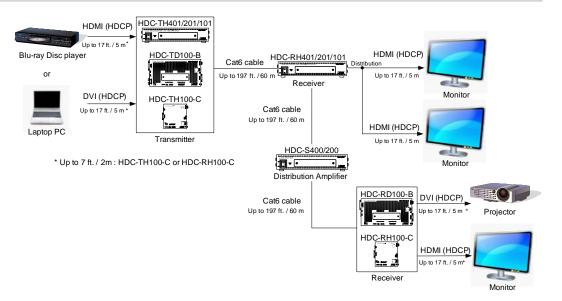
- EDID emulation
- Seven segment LED signal status check
- Connection Reset (only HDMI output)

2017-07



SAMPLE CONNECTION DIAGRAM





SPECIFICATIONS

Item Model number				Description		
				HDC-RH101	HDC-RH201	HDC-RH401
Input	Video	HDBaseT	Number / Signal	1 input / HDBaseT - HDCP1.4 (*2) - TMDS single link - TMDS clock: 25 MHz to - Dot clock: 25 MHz to 168		
			Connector	1 RJ-45 (*3)		
		Formats		480i / 480p / 576i / 576p / 720p / 1080i / 1080p VGA to QWXGA * VESA1080 / WUXGA / QWXGA: only Reduced Blanking is supported.		
		Color depth		24 bit, 30 bit, 36 bit Deep Color		
	Audio Digital Number / Signal			1 input / Multi-channel linear PCM up to 8 channels - Sampling frequency: 32 kHz to 192 kHz - Sample bit: 16 bit to 24 bit - Reference level: -20 dBFS - Max. input level: 0 dBFS		
			Connector	1 RJ-45 (*3)	I O and and a	I designed
Output	Video	HDMI / DVI	Number Signal	1 output 2 outputs 4 outputs HDMI Deep Color (*1) / DVI 1.0 - HDCP1.4 (*2) - TMDS single link - TMDS clock: 25 MHz to 225 MHz - Dot clock: 25 MHz to 165 MHz		
			Connector		2 female HDMI Type A (*5)	4 female HDMI Type A (*5)
		HDBaseT	Number / Signal	1 output / HDBaseT (Daisy Chain) - HDCP1.4 (*2) - TMDS single link - TMDS clock: 25 MHz to 225 MHz - Dot clock: 25 MHz to 165 MHz y		
			Connector	1 RJ-45 (*3)		
		Formats		480i / 480p / 576i / 576p / 720p / 1080i / 1080p VGA to QWXGA * VESA1080 / WUXGA / QWXGA: only Reduced Blanking is supported.		
		Color depth		24 bit, 30 bit, 36 bit Deep C	olor	
			Number	1 output	2 outputs	4 outputs
	Audio	Digital Signal		Multi-channel linear PCM u - Sampling frequency: 32 - Sample bit: 16 bit to 24 b - Reference level: -20 dBF - Max. output level: 0 dBF	, kHz to 192 kHz oit S	
			Connector	1 female HDMI Type A (*5)		4 female HDMI Type A (*5)
		Daisy Chain	Number / Signal	1 output / Multi-channel line - Sampling frequency: 32 - Sample bit: 16 bit to 24 bit - Reference level: -20 dBF - Max. output level: 0 dBF	kHz to 192 kHz oit S	
			Connector	1 RJ-45 (*3)		
Function Others				Daisy chain connection Seven segment LED signal status check Anti-Snow (*7) Connection Reset (only HDMI output) (*8) RS-232C (pass through)		
Plug & Play				DDC2B is supported		
Twisted pair cables				Cat5e UTP / STP, Cat6 UTP / STP, CAT.5E HDC cable (*4)		
Max. extension distance				197 ft. approx. / 60 m (*6)		
Control	Serial control port Number / Signal Connector		1 port / RS-232C, pass through 115.2 kbps 1 RJ-45 (*3)			
Others	AC adapter			90 - 250 VAC ± 50 Hz / 60		Aba. # 40 Watta
	Power consumption Dimensions			About 13 Watts 8.27 x 1.73 x 11.81 / 210 (V		About 19 Watts
	Weight			(EIA 1/2U size, projections 4.19 lbs. / 1.9 kg	4.19 lbs. / 1.9 kg	4.41 lbs. / 2.0 kg
	Temperature			Operating: 32°F to 104°F /		7.71 ID3. / 2.0 Ng
	Tempera	iture		Storage: -4°F to +176°F / -2		

- *1 xvYCC, 3D, ARC and HEC are not supported.
- *2 HDCP-compliant DVI signals are not supported. To transmit these signals, use our extender which supports DVI signals or MSD 402 are requirer.
- or MSD-402 as receivers.

 *3 RJ-45 (HDBaseT input/output
 connectors) is only for Cat5e/Cat6
 twisted pair cable. Please do not use it
 for LAN devices or the like.

 *4 T568A or T568B straight connection.
- *4 T568A or T568B straight connection HDC.CAT5E cable is HDBaseT recommended cable which IDK developed.
- *5 Please use HDMI cable which is shorter than 5 m / 16.4 ft. approx.
- *6 If connected to a device whose status is significantly bad, video signal can be unstable or cannot be output. Check the operation beforehand or contact us.
- *7 The anti-snow feature automatically fixes snow noise that is a specific symptom of HDCP-compliant signals and mainly occurs at start-up. This feature does not work when snow noise has already occurred during startup or when it occurs due to a bad condition of the transmission line.
- *8 For digital systems, some problems, such as an HDCP authentication error, can often be recovered by physically disconnecting and reconnecting the digital cables. However, the Connection Reset feature will fix these problems automatically without the need to physically plug and unplug the cables. It creates the same condition as if the cable were physically disconnected and reconnected. This feature only works for the HDC's output. If other devices are connected between the HDC's output and sink device, this feature may be invalid.

2017-07

